

Cambridge International Examinations

Cambridge International General Certificate of Secondary Education

CANDIDATE NAME					
CENTRE NUMBER			CANDIDATE NUMBER		

909370003

CAMBRIDGE INTERNATIONAL MATHEMATICS

0607/43

Paper 4 (Extended)

October/November 2016

2 hours 15 minutes

Candidates answer on the Question Paper.

Additional Materials: Geometrical Instruments

Graphics Calculator

READ THESE INSTRUCTIONS FIRST

Write your Centre number, candidate number and name on all the work you hand in.

Write in dark blue or black pen.

Do not use staples, paper clips, glue or correction fluid.

You may use an HB pencil for any diagrams or graphs.

DO NOT WRITE IN ANY BARCODES.

Answer all the questions.

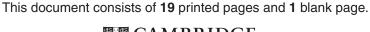
Unless instructed otherwise, give your answers exactly or correct to three significant figures as appropriate. Answers in degrees should be given to one decimal place.

For π , use your calculator value.

You must show all the relevant working to gain full marks and you will be given marks for correct methods, including sketches, even if your answer is incorrect.

The number of marks is given in brackets [] at the end of each question or part question.

The total number of marks for this paper is 120.





Formula List

For the equation

$$ax^2 + bx + c = 0$$

$$x = \frac{-b \pm \sqrt{b^2 - 4ac}}{2a}$$

Curved surface area, A, of cylinder of radius r, height h.

$$A = 2\pi rh$$

Curved surface area, A, of cone of radius r, sloping edge l.

$$A = \pi r l$$

Curved surface area, A, of sphere of radius r.

$$A = 4\pi r^2$$

Volume, V, of pyramid, base area A, height h.

$$V = \frac{1}{3}Ah$$

Volume, V, of cylinder of radius r, height h.

$$V = \pi r^2 h$$

Volume, V, of cone of radius r, height h.

$$V = \frac{1}{3}\pi r^2 h$$

Volume, V, of sphere of radius r.

$$V = \frac{4}{3}\pi r^3$$

$$\frac{a}{\sin A} = \frac{b}{\sin B} = \frac{c}{\sin C}$$

$$a^2 = b^2 + c^2 - 2bc \cos A$$

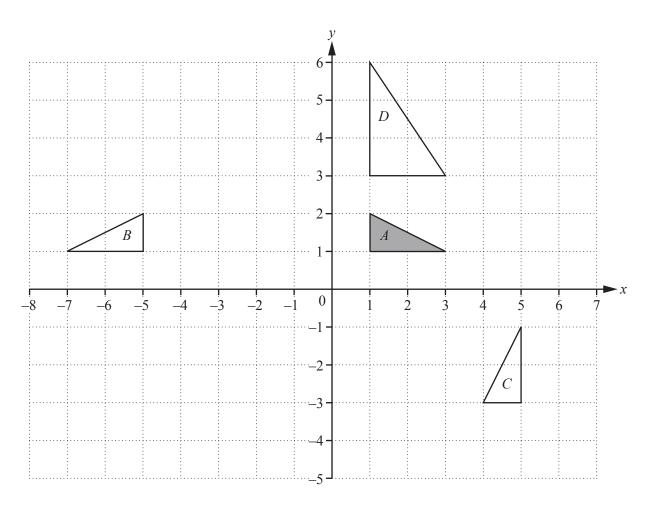
$$Area = \frac{1}{2}bc \sin A$$

Answer all the questions.

1	(a)	Work out.	
		(i) $\sqrt[3]{79507}$	
		(ii) $3.6^2 + \frac{1}{0.63}$	[1]
			[1]
	(b)	$p = 5.62 \times 10^5 \qquad q = 6.83 \times 10^{-3}$	
		Work out, giving your answers in standard form.	
		(i) p^2	
			[2]
		(ii) $\frac{p}{q}$	

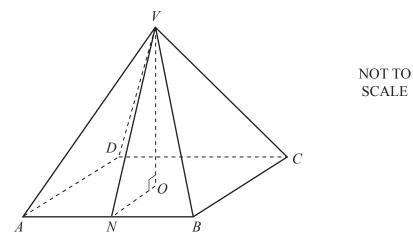
Gennaro has \$276480 in his Pension Fund.

(a)	Gen	naro has t	two options.	
	Opt	ion A	Receive 25% of the \$276480 now plus 5.5% of the remaining 75% each year.	
	Opt	ion B	Receive 5.5% of the whole \$276480 each year.	
	(i)		at the total amount Gennaro will have received at the end of 10 years, if he chooses a, is \$183 168.	
			[3]
	(ii)		w many whole years will the total amount received using option B become more than the ount received under option A?	he
			[4]
(b)	The	\$276480	is 8% more than the amount the Pension Fund was worth one year ago.	
	Calo	culate how	v much it was worth one year ago.	
			\$	31



Describe fully the **single** transformation that maps

(a)	triangle A onto triangle B ,	
		[2]
(b)	triangle A onto triangle C ,	
(c)	triangle A onto triangle D .	LJ.
		[3]



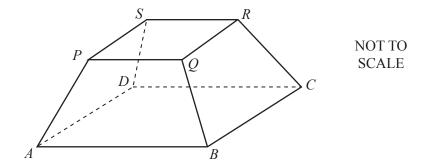
The diagram shows a solid, square-based pyramid VABCD. O is the centre of the base ABCD and VO is perpendicular to the base. N is the midpoint of AB. AB = 6 cm and VO = 8 cm.

- (a) Calculate
 - (i) the volume of the pyramid,

(ii) the length of VN.

 	cm [2]

(b) The similar pyramid *VPQRS* is removed from the original pyramid to leave the solid below.

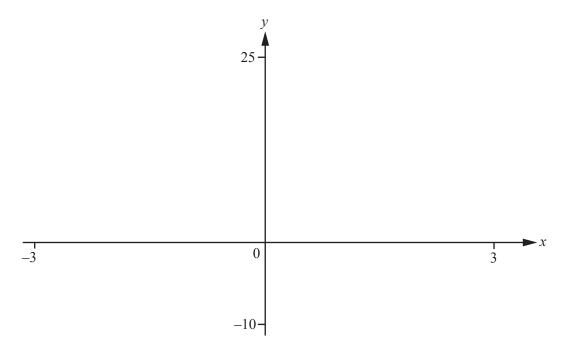


The height of this solid is half the height of the pyramid *VABCD*.

(i) Find the volume of this solid.

	cm ³	[3]
--	-----------------	-----

(ii) Find the total surface area of this solid.



$$f(x) = x^3 - 4x + 6$$

- (a) On the diagram, sketch the graph of y = f(x) for $-3 \le x \le 3$.
- **(b)** Solve the equation f(x) = 2x + 3.

$$x =$$
 or $x =$ [3]

(c) (i) Find the co-ordinates of the local maximum point and the local minimum point.

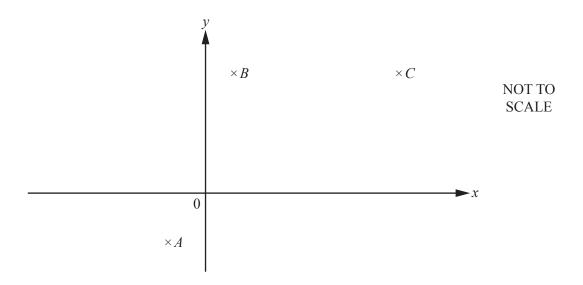
Maximum ((,))
-----------	---	----	---

(ii) Find the range of values of k for which f(x) = k has only one solution.

 1	-	1
 1		ı

(d) Describe fully the symmetry of the graph of y = f(x).





The diagram shows the points A(-1, -1), B(1, 3) and C(6, 3).

(a) The points A, B, C and D are the vertices of a parallelogram.

Write down the co-ordinates of the three possible positions of D.

(,)
(,)
() [3]

(b) E is a point such that C is the midpoint of the line AE.

Find the co-ordinates of the point E.

(. [0]
(,	.) [2]

(c) The line L is perpendicular to the line AC and goes through A.

Find the equation of the line L.

[4
	7

A farmer measured the milk yield of each of his 120 cows over a one-year period. The results are shown in the frequency table.

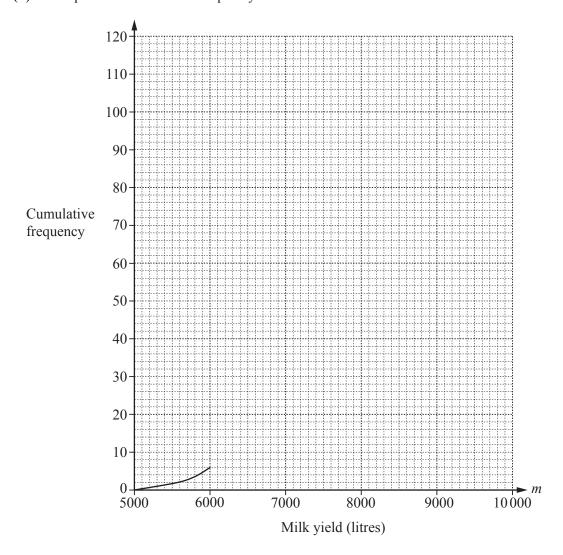
Milk yield (<i>m</i> litres)	Frequency
$5000 < m \le 6000$	6
$6000 < m \le 6500$	12
$6500 < m \le 7000$	22
$7000 < m \le 7500$	37
$7500 < m \le 8000$	20
$8000 < m \le 9000$	17
$9000 < m \le 10000$	6

Milk yield (<i>m</i> litres)	Cumulative frequency
<i>m</i> ≤ 6000	6
<i>m</i> ≤ 6500	
<i>m</i> ≤ 7000	
<i>m</i> ≤ 7500	
<i>m</i> ≤ 8000	
<i>m</i> ≤ 9000	
<i>m</i> ≤ 10 000	120

(a) (i) Complete the cumulative frequency table.

[1]

(ii) Complete the cumulative frequency curve.



[3]

(iii)	Use you	r graph to	estimate	the median.
-------	---------	------------	----------	-------------

 litres	1

(iv) Use your graph to estimate the inter-quartile range.

	litres	Г21
• • • • • • • • • • • • • • • • • • • •	nucs	L-1

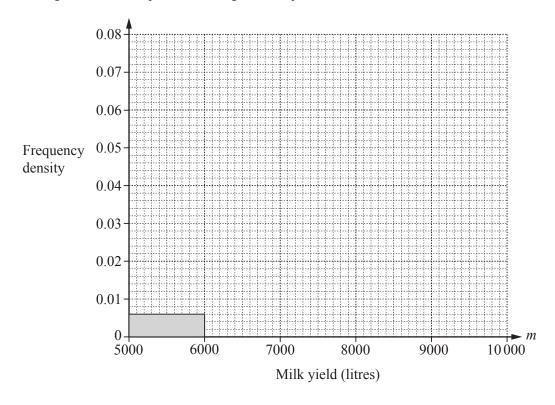
(v) The farmer sells the cows with a milk yield of less than 6200 litres.

Use your graph to estimate the number of cows he sells.



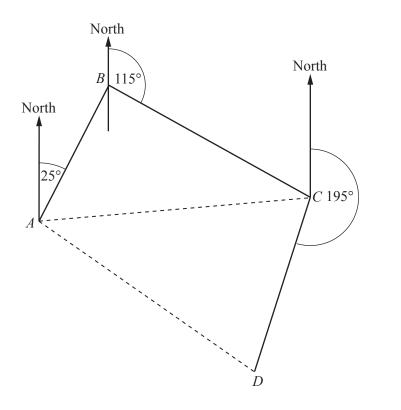
[4]

(b) On the grid below, complete the histogram to represent the data in the first table.



- **8** A ship sails on the following course.
 - 60 km on a bearing of 025° from A to B
 - 80 km on a bearing of 115 $^{\circ}$ from B to C
 - 75 km on a bearing of 195° from C to D

The diagram shows the course.



NOT TO SCALE

(a) Show that angle $ABC = 90^{\circ}$.

[1]

(b) Calculate angle *BCA*.

Angle $BCA = \dots [2]$

(c) Calculate the distance AC.

 $AC = \dots km [2]$

km [4]
[4]

Just	ine tr	avels 760 km in her car.
(a)	Just	ine's average speed for the journey is 77 km/h.
		culate the time Justine takes to complete the journey. e your answer in hours and minutes correct to the nearest minute.
		h
(b)	On 1	ine travels $270 \mathrm{km}$ on main roads and $490 \mathrm{km}$ on autoroutes. main roads her car travels $x \mathrm{km}$ on each litre of fuel. autoroutes her car travels $(x+4) \mathrm{km}$ on each litre of fuel.
	(i)	Write down an expression, in terms of x , for the fuel that Justine's car uses on main roads on this journey.
		litres [1]
	(ii)	Altogether Justine's car uses 62 litres of fuel for the whole journey.
		Write down an equation in x and show that it simplifies to $31x^2 - 256x - 540 = 0$.

(iii)	Solve the equation fuel on autoroutes.	$31x^2 - 256x - 540 = 0$	to find the distance Justine's car travels on 1 litre of
			km [4]

10 (a) (i) Factorise.

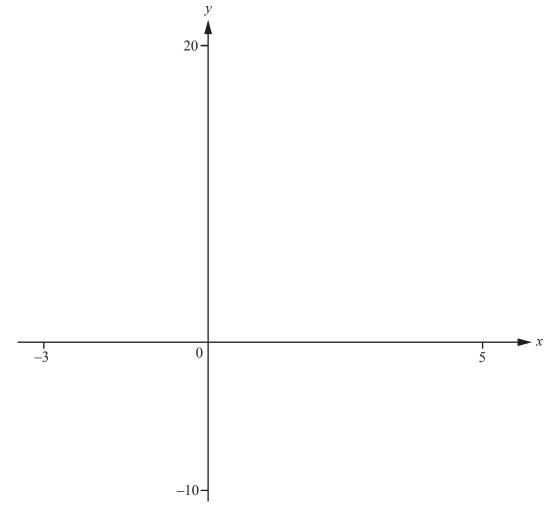
$$2x^2 - 3x + 1$$

.....[2]

(ii) Show that $2x+1+\frac{3}{x-2}$ can be written as $\frac{(2x-1)(x-1)}{(x-2)}$.

[3]

(b)



$$f(x) = \frac{(2x-1)(x-1)}{(x-2)}$$

(i) On the diagram, sketch the graph of y = f(x) for values of x between -3 and 5.

[2]

(ii)	On the same diagram, sketch the graph of $y = 2x + 1$.		[2]
(iii)	Write down the equations of the asymptotes to the graph of	y = f(x).	
(iv)	Solve $f(x) = 0$.		[2]
	x =	or <i>x</i> =	. [2]

11 The 50 members of an activities group either go walking or cycling. The table shows the choices of the males and females.

	Walking	Cycling	Total
Male	16		29
Female			
Total		22	50

(a)	Complete the table.	[2]
(b)	Two of the 50 members are chosen at random.	
	Calculate the probability that they both go cycling.	
		[2]
(c)	Two of those who go walking are chosen at random.	
	Calculate the probability that one is a male and the other is a female.	
		[3]

12	y is Who	inversely proportional to the square root of x . en $x = 25$, $y = 2$.	
	(a)	Find y in terms of x .	
	(b)	Find the value of x when $y = 3$.	$y = \dots$ [2]
	(c)	$z = ax^n$	[2]
		z is proportional to the cube of y. When $x = 4$, $z = 500$. Find the value of a and the value of n.	
			$a = \dots $ $n = \dots $ [3]